Junior College Planning January 2021 - Research


Mrs. Prange PCH Post-Secondary Counselor

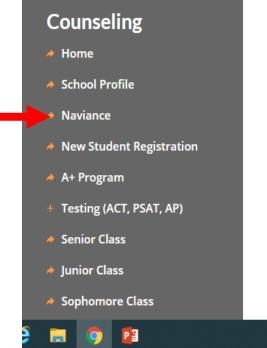
Time to Research

- ► Do some self-reflection
- Explore your options
- Check out virtual visits/info sessions until you can visit campuses
- Start connecting with admissions representatives (spring virtual visits starting soon – check Naviance!)
- Really learn about the schools you are considering
 - Admission requirements, acceptance rates, majors/programs offered, retention and graduation rates, culture of the student body, research opportunities, location, size, etc.

Naviance

- Utilize for research view historical acceptance data, read counselor notes, check the overlaps
- Ensure that ALL schools you are thinking about/wanting to research are listed in your account ("colleges I'm thinking about")
- Next year you will use Naviance to request transcripts and invite teachers to write letters of recommendation





Parkway Central Counseling Department

CONTACTING PCH COUNSELING

Counseling Phone Number: 314-415-7915 (currently working virtually through 10/23)

College admission representatives can now go to <u>https://repvisits.com</u> to schedule a virtual appointment with our high school. **NOTE: We are virtual through Oct 23, so visits beyond that date have not yet been established.

Department Assistants

Robin Vierling

Tweets by @PCH_Counseling()

🔁 PCH Counseling Retweeted

NCAA Research C

2021 HS grads: No ACT/SAT score will be required for DI or DII initial eligibility.

Over the coming year, NCAA members will conduct a broad review of the continued use of ACT/SAT scores in NCAA initial eligibility standards.

Read more on.ncaa.com/tghk2

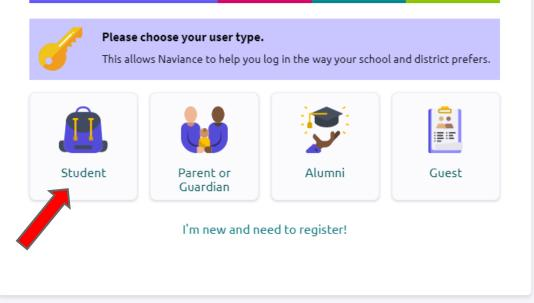


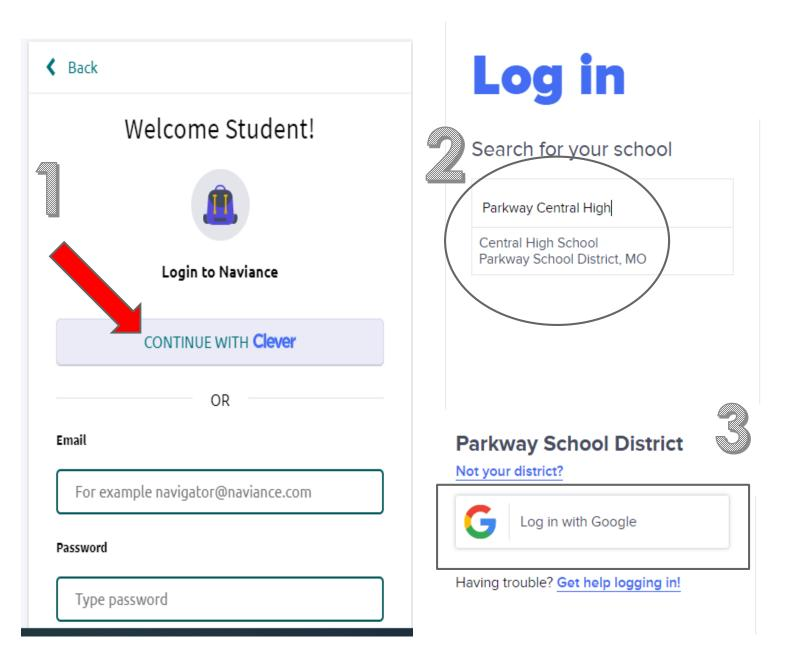
↔ Naviance | *Student*

**



Welcome Parkway Central High!





Upcoming Virtual Rep Visits

Colleges → Research Colleges → College Visits **Quick Links**

SuperMatch®

College lookup

MY COLLEGES

Colleges match

Colleges Visits

Upcoming college events

Colleges I'm thinking about

Colleges I'm applying to

Letters of recommendation

COLLEGE RESEARCH

MORE SEARCH OPTIONS

Advanced college search

| | College Visits | | Search for colleges |
|---|---------------------------------------|--|------------------------------|
| | SEPTEMBER Wed 09 08:40AM | Southern Methodist University PCH Counseling; Virtual Visit (Link available at visit time) | Register Now View Details |
| | SEPTEMBER Wed 09 09:20AM | University of Iowa P PCH Counseling; Virtual Visit (Link available at visit time) | Register Now View Details |
| | SEPTEMBER Thu 10 11:55AM | DePauw University P PCH Counseling; Virtual Visit (Link available at visit time) | Register Now View Details |
| | SEPTEMBER Fri 11 09:20AM | University of Notre Dame Q PCH Counseling; Virtual Visit (Link available at visit time) | Register Now View Details |
| ď | SEPTEMBER Wed 16 08:40AM | George Washington University P PCH Counseling; Virtual Visit (Link available at visit time) | Register Now View Details |
| | SEPTEMBER Wed 16 11:30AM | Saint Louis University ♥PCH Counseling; Virtual Visit (Link available at visit time) | Register Now View Details |

Finding the Right "Fit"...

Academic Fit

- Class sizes, tutoring/learning resources, too competitive or not challenging enough
- In what type of environment do you learn best? How do you advocate for yourself as a learner? Do you prefer to blend into the crowd, or be noticed by your teachers/peers?

Social Fit

- Aside from academics, what do you need to ensure you are also comfortable, happy and engaged on campus and in the surrounding community?
- Consider following the school on social media to figure out if it's a good fit for you

► Financial Fit

- Do you have a budget for college? How much can realistically be contributed "out-of-pocket"? Are you willing to take out loans and incur debt for your undergrad?
- Are you planning for grad or professional school and need to consider that in your budget?

Your Final List

- Ultimately try to narrow your list to around 6-8 schools by the end of this summer
- Your final list should have a <u>range</u> of options
 - ► Safe
 - Reasonable
 - Reach
- If you are applying to a school, you should be happy to attend that school!

Defining "Reach"...

These are the top choices, but ones that are less likely to accept the student. This may be because the student's qualifications match or fall slightly short of the college's average, and the competition for the limited places in the freshman class is intense. Students should have one or two colleges in this category.

> Academic Reach Financial Reach Statistical Reach

Acceptance Rates at Some Highly Selective Schools



| College/University | 2020 | College/University | 2020 |
|---------------------------------------|-------|----------------------------|--------|
| Stanford University | 4.30% | Duke University | 7.70% |
| Harvard University | 5.00% | Dartmouth College | 8.80% |
| Columbia University | 6.30% | Swarthmore College | 8.80% |
| Princeton University | 5.80% | Rice University | 9.00% |
| University of Chicago | 6.20% | Northwestern University | 9.00% |
| California Institute of Technology | 6.20% | University of Pennsylvania | 9.00% |
| Yale University | 6.50% | Bowdoin College | 9.20% |
| Brown University | 6.90% | Claremont McKenna | 10.30% |
| Johns Hopkins University | 7.10% | Cornell University | 10.90% |
| Massachusetts Institute of Technology | 7.30% | Vanderbilt University | 11.10% |
| Pomona University | 7.40% | New York University | 15.00% |
| | | | |







What does that mean?

- **Less than 5-15% of applicants were admitted (more painfully stated → 85-95%+ denied ☺
- **Most applicants are highly qualified they could fill their freshman class over and over...
- ▶ There are no "slam dunks" in this category!
- You cannot predict, nor determine admissions at many schools, but you can evaluate whether you might be considered a competitive applicant.

| | 2020 applicants | 2020 accepted |
|------------|-----------------|---------------|
| Harvard | 40,248 | 1,980 |
| Columbia | 42,569 | 2,247 |
| Princeton | 32,835 | 1,848 |
| Yale | 35,220 | 2,324 |
| Brown | 36,793 | 2,833 |
| MIT | 20,075 | 1,457 |
| U. of Penn | 42,205 | 3,404 |
| Duke | 36,252 | 2,170 |
| Dartmouth | 21,392 | 1,973 |
| Swarthmore | 11,600 | 1,023 |
| Cornell | 51,500 | 5,514 |
| Amherst | 10,601 | 1,244 |
| Williams | 9,715 | 1,224 |

Holistic Review

Holistic Review

- ► No "formula" to gain admissions
- ► Only publish the **average** academic profile of current freshman class
- Student often file includes more than transcript and test scores
 - Resume, essay(s), special talents, demonstrated interest, recommendation letters
 - Additional factors are often very subjective in nature
- Holistic review would be used when applying test optional to many of the colleges offering guaranteed/calculated admissions

| TULANE UNIVERSITY OFFICE of UNDERGRADUATE ADMISSION | REQUEST INFO VISIT APPLY MEET US FOR ADMITS |
|---|---|
| Applications Received | Offered Admission |
| 43,891 | 11% |
| Middle 50% Converted SAT | Female to Male Students |
| 1410-1510 | 3:2 |
| Middle 50% ACT | International Students |
| 31-33 | 9% |
| Students of Color | |
| | |

24%

UCLA freshman admission profile

| Admit rate — Overall | 14.1% | | |
|--|-------------|--|--|
| > Admits | 16,020 | | |
| > Applicants | 113,748 | | |
| > California Residents (% of admits) | 54.5% | | |
| GPA and test scores of middle 25%-75% students | | | |
| High School GPA | 4.16 - 4.31 | | |

ACT Composite Score

31 - 35

Washington University in St. Louis Undergraduate Admissions

32-35

Middle 50% ACT Score



15% Overall Admit Rate 42% Early Decision Admit Rate 13% Regular Decision Admit Rate

Admissions criterionRangeAverage/MedianGPA3.61-4.003.90SAT scores (Math and Evidence-Based Reading and Writing)1160-13701268

28

25-32



ACT scores (Composite)

Guaranteed Admissions

Guaranteed/Calculated

- Admission requirements are published
- ▶ If you meet/exceed requirements, you are admitted
- ► NO GUESSING!

Guaranteed

Missouri State.

| GPA (on a 4.00 scale) | ACT Composite |
|--------------------------|----------------|
| 3.50 or higher | 17 |
| 3.41 to 3.49 | 18 |
| 3.25 to 3.40 | 19 |
| 3.04 to 3.24 | 20 |
| 2.85 to 3.03 | 21 |
| 2.63 to 2.84 | 22 |
| 2.50 to 2.62 | 23 |
| Below 2.50 | Not admissible |

| ACT | SAT | Core GPA |
|-----|-----------|----------|
| 24+ | 1160+ | 2.0+ |
| 23 | 1130–1150 | 2.80 |
| 22 | 1100–1120 | 2.90 |
| 21 | 1060–1090 | 3.05 |
| 20 | 1030–1050 | 3.20 |
| 19 | 990-1020 | 3.35 |
| 18 | 960-980 | 3.50 |
| 17 | 920-950 | 3.65 |



Assured admission criteria:

- 21+ ACT (1060+ SAT*) and 3.25+ GPA or 24+ ACT (1160+ SAT*) and 3.0+ GPA AND 2.5+ for out-of-state students in a <u>college-prep curriculum</u>
- If applicable, achieve a 2.0+ GPA on any college credit taken in high school

SOUTHEAST MISSOURI STATE UNIVERSITY · 1873

| Cumulative HS GPA on a 4.0 Scale | ACT Composite or Superscore* | SAT (ERW+M) or Superscore* | |
|-------------------------------------|---------------------------------|-------------------------------|--|
| 3.5+ | and No ACT or <18 | or No SAT or <940 | |
| 2.75+ | and 18+ | or 940+ | |
| 2.5+ | and 19+ | or 980+ | |
| 2.0+ | and 21+ | or 1060+ | |

Consider the A+ Program

► The community college is GUARANTEED ADMISSIONS for all high school graduates!

- The Missouri A+ Scholarship Program provides scholarship funds to eligible graduates who attend a participating community college or vocational/technical school.
- ► Why join?
 - Complete either an Associates Degree for "free"
 - ▶ Take all core general education requirements for "free" and then transfer to finish Bachelors Degree
 - ▶ Use as an "Insurance Policy"
- Complete the A+ Interest Form on the PCH A+ website and then follow instructions sent via email to enroll.
 - See website for eligibility details

Overwhelmed?

- Start researching colleges by visiting their websites, doing virtual tours/info sessions, attending the virtual PCH rep visits
- ► Have college and budget conversations with your parents/guardians
- Schedule an appointment with me
- Follow @PCH_Counseling on Twitter
- Check out all of the resources on the <u>PCH Counseling</u> website and in <u>Naviance</u>
- Sign up for a FREE College Mentor and check out FREE workshops and FREE monthly presentations at <u>mentors4college.org</u>